


WORKER SERIES

Product Specification Sheet



This document contains technical informtion about the Worker Series



Description

Only nature can provide materials that fully reflect the purity and simplicity of the Worker.

The design of the Worker stool has an innovative integration of seat and leg.

Spell has created a barstool that combines an immaculate sense of craftsmanship with a subtle personality.

At the same time, the barstool maintains a degree of simplicity and a perfect foundation for daily use. Available in three different heights and a selection of colours.

		. •	
Cn	OCITIA	こつもしへし	2
3 U	CLIII	alivi	113
-		catio	

Frame Premium Solid Wood	
Ring Steel	
Including felt gliders	_
Pre assembled: Yes	_

Materials

Solid premium Oak, Walnut or ash wood
Oiled or stained colours and finished in satin matt lacquer

Color ring

Standard in White (ral 9010 FT) or black (Ral 9011 FT)

Other Ral colors also possible on request

Customizable

View the full color overview on our website or download the material information sheet.

The complete Worker Series offers a broad range of furnishing options for both private and public spaces. The Worker models can be produced in custom heights.



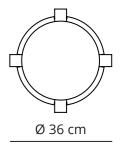
Spell I WORKER SERIES

Configurations

Worker low







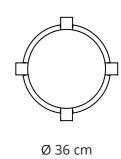
Worker medium



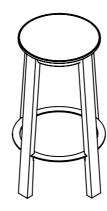


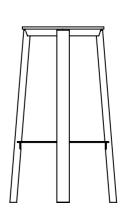
65

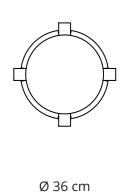
E



Worker High







All our solid wooden furniture are made to measure and can be manufactured in custom sizes.


Frame in further RAL-colours on request






























Case studies







SU<u>PPO</u>RT

We are here to help. If you have any questions, please don't hesitate to contact us.

E-MAIL

info@spell-furniture.com

PHONE

+31 (0) 344 842765